

Please note that Cypress is an Infineon Technologies Company.

The document following this cover page is marked as "Cypress" document as this is the company that originally developed the product. Please note that Infineon will continue to offer the product to new and existing customers as part of the Infineon product portfolio.

Continuity of document content

The fact that Infineon offers the following product as part of the Infineon product portfolio does not lead to any changes to this document. Future revisions will occur when appropriate, and any changes will be set out on the document history page.

Continuity of ordering part numbers

Infineon continues to support existing part numbers. Please continue to use the ordering part numbers listed in the datasheet for ordering.

WHITE PAPER

Shan Sun Scott Emley Cypress Semiconductor Corp.



Data Retention Performance of 0.13-µm F-RAM Memory

Abstract

F-RAM (Ferroelectric Random Access Memory) is a nonvolatile memory that uses a ferroelectric capacitor for storing data. It offers higher write speeds over Flash/EEPROM.

This white paper provides a brief overview of data retention performance of F-RAM memory.

Introduction

This document confirms the data retention specifications of AEC-Q100 Grade 3, Grade 2, and Grade 1 (0.13 μ m) F-RAM Memory Products. If operated within the product specification and with 2T2C cell structure, F-RAM has theoretically unlimited Same State (SS) data retention and limited Opposite State (OS) data retention. The prediction of OS retention time of 0.13- μ m F-RAM Memory Products is based on the reliability test results after extended bakes and the activation energy (Ea) of 1.4 eV. This paper provides a method to calculate the OS data retention life time for customized temperature profiles.

F-RAM Retention Lifetime

A primary measure of reliability of F-RAM is the retention lifetime of a capacitor cell that has been previously stored in a polarization state for an extended time and then written to the opposite polarization state. This type of retention is known as Opposite State (OS) retention. The effect of imprint makes the previously stored state, or so-called Same State (SS), more stable with longer store time. Therefore, F-RAM has an unlimited SS retention life within the specified temperature range. This white paper focuses on OS retention performance. OS Retention is often specified as an amount of time at a given constant temperature. Thus the OS retention (time) specification of AEC-Q100 Grade 3, 2, and 1 F-RAM products for constant temperature profiles are given along with a cumulative scenario of multiple temperature profiles over the life of the product.

AEC-Q100 Grade 3 (Automotive-A) F-RAM OS Retention

Based on accelerated and extended stress experimental results and Ea of 1.4 eV, 10 years of OS retention at 85 °C is guaranteed. The OS retention time at various temperatures are calculated as shown in Figure 1. The OS retention increases exponentially as temperature decreases. For example, it is 38 years at 75 °C and >100 years at 65 °C. Below 65 °C, the OS retention is virtually unlimited.

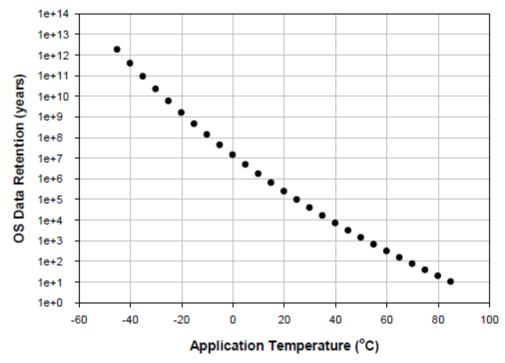


Figure 1. OS Retention Time of Automotive Grade 3 F-RAM at Various Temperatures

AEC-Q100 Grade 2 F-RAM OS Retention

Based on accelerated and extended stress experimental results and Ea of 1.4 eV, 5 years or 43.8 khours of OS retention at 105 °C is guaranteed. The OS retention time at various temperatures are calculated as shown in Figure 2. This specification can be converted to more common temperatures. For example, it is equivalent to 43 khours at 105 °C plus 64 years at 55 °C. The life time prediction for specific application temperature profiles will be discussed in a later section.

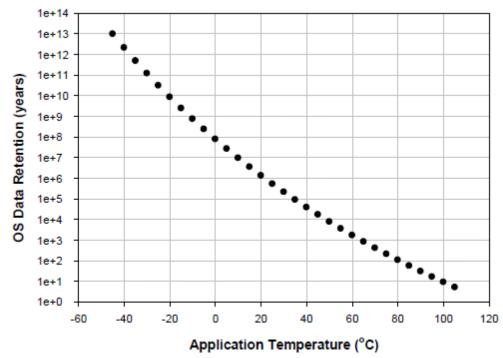


Figure 2. OS Retention Time of Automotive Grade 2 F-RAM at Various Temperatures

AEC-Q100 Grade 1 (Automotive-E) F-RAM OS Retention

The accelerated and extended stress experimental results suggest that the OS retention time of Grade 1 F-RAM products is >11,163 hours at 125 °C. This result supports the specification of 11,000 hours at 125 °C. The specified OS retention time at various temperatures within the specified temperature range (-40 °C to 125 °C) are calculated as shown in Figure 3. The specification can be converted to other temperature profiles. The life time predication of specific application temperature profiles is illustrated in the next section.

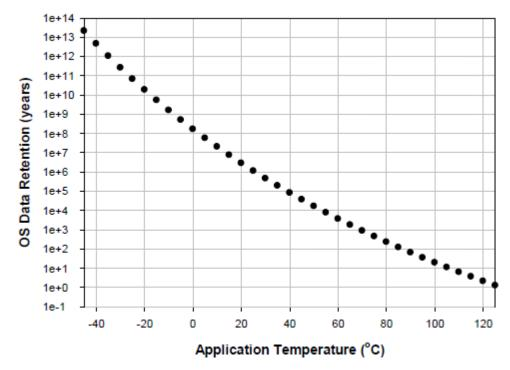


Figure 3. OS Retention Time of Automotive Grade 1 F-RAM at Various Temperatures

OS Retention Life Predication for Customized Temperature Profiles

Most of the previous sections focused on the OS data retention specification of AEC-Q100 Grade 1, Grade 2, or Grade 3 F-RAM at a fixed temperature. However, it is rare for an application to actually operate under a steady temperature for the entire usage life time of the application. Instead, an application is often expected to operate in multiple temperature environments throughout the application's usage life time. Accordingly, the retention specification for F-RAM in applications often needs to be calculated cumulatively.

For example: Assuming an application uses Grade 1 F-RAM at different temperature profiles over the following usage life time:

Temperature 1 = 125 °C for 10% of time (t1)

Temperature 2 = 105 °C for 15% of time (t2)

Temperature 3 = 85 °C for 25% of time (t3)

Temperature 4 = 55 °C for 50% of time (t4)

Following the Arrhenius equation, the acceleration factor A between T and Tmax is:

$$A = \frac{L(T)}{L(Tmax)} = e^{\frac{Ea}{k} \left(\frac{1}{T} - \frac{1}{Tmax}\right)}$$

Where 'k' is the Boltzmann constant 8.617 $\times 10^{-5}$ eV/K, Tmax is the highest temperature specified for the F-RAM product, and T is any temperature within the F-RAM product specification. All

temperatures are in Kelvin in the above equation. The acceleration factors are calculated and listed in Table 1.

Temperature	Time Factor	Acceleration Factor wrt Tmax	Profile Factor	Profile Life Time
(T)	(t)	(A)	(P)	L(P)
T1 = 125 °C	t1 = 0.1	A1 = 1	P=1	
T2 = 105 °C	t2 = 0.15	A2 = 8.67	$r = \frac{t1}{A1} + \frac{t2}{A2} + \frac{t3}{A3} + \frac{t4}{A4}$	$L(P) = P \times L(Tmax)$
T3 = 85 °C	t3 = 0.25	A3 = 95.68		= 10.46 years
T4 = 55 °C	t4 = 0.5	A4 = 6074.80	= 8.33	

Table 1. Acceleration Factors

The Profile factor P is determined by:

$$\mathsf{P} = \frac{1}{\frac{t1}{A1} + \frac{t2}{A2} + \frac{t3}{A3} + \frac{t4}{A4}}$$

The OS retention life time prediction of a temperature profile, L(P), is given by:

 $L(P) = P \times L(Tmax)$

Where L(Tmax) is the specified OS retention time 11,000 hours at 125 °C. The calculation process and results are listed in Table 1. It can be observed that the life time of a profile is dominated by the highest usage temperature and its time factor. Note that in the calculation, T is equal to or lower than Tmax. It is mathematically correct to use in equations when T > Tmax, and T < Tmin; however Cypress does not guarantee the parts working properly when T is out of the temperature specifications.

Summary

Table 2 summarizes the Tmax, the OS retention life time specification at Tmax i.e., L(Tmax), and OS retention life time calculation of a general temperature profile.

F-RAM Product	Tmax	OS Retention at Tmax	OS Retention Life Time of Temperature Profile Determined by Customers
Grade 1	125 ⁰C	11 khours	
Grade 2	105 ⁰C	5 years	$P = \frac{1}{\Sigma^{\frac{L}{4}}}, \qquad L(P) = P \times L(Tmax)$
Grade 3	85 ⁰C	10 years	A

Table 2. Summary of OS Retention

Cypress Semiconductor Corp.

Cypress Semiconductor 198 Champion Court San Jose, CA 95134-1709 Phone: 408-943-2600 Fax: 408-943-4730 http://www.cypress.com

© Cypress Semiconductor Corporation, 2010-2016. The information contained herein is subject to change without notice. Cypress Semiconductor Corporation assumes no responsibility for the use of any circuitry other than circuitry embodied in a Cypress product. Nor does it convey or imply any license under patent or other rights. Cypress products are not warranted nor intended to be used for medical, life support, life saving, critical control or safety applications, unless pursuant to an express written agreement with Cypress. Furthermore, Cypress does not authorize its products for use as critical components in life-support systems where a malfunction or failure may reasonably be expected to result in significant injury to the user. The inclusion of Cypress products in life-support systems application implies that the manufacturer assumes all risk of such use and in doing so indemnifies Cypress against all charges.

PSoC Designer[™] and Programmable System-on-Chip[™] are trademarks and PSoC[®] is a registered trademark of Cypress Semiconductor Corp. All other trademarks or registered trademarks referenced herein are property of the respective corporations.

This Source Code (software and/or firmware) is owned by Cypress Semiconductor Corporation (Cypress) and is protected by and subject to worldwide patent protection (United States and foreign), United States copyright laws and international treaty provisions. Cypress hereby grants to licensee a personal, non-exclusive, non-transferable license to copy, use, modify, create derivative works of, and compile the Cypress Source Code and derivative works for the sole purpose of creating custom software and or firmware in support of licensee product to be used only in conjunction with a Cypress integrated circuit as specified in the applicable agreement. Any reproduction, modification, translation, compilation, or representation of this Source Code except as specified above is prohibited without the express written permission of Cypress.

Disclaimer: CYPRESS MAKES NO WARRANTY OF ANY KIND, EXPRESS OR IMPLIED, WITH REGARD TO THIS MATERIAL, INCLUDING, BUT NOT LIMITED TO, THE IMPLIED WARRANTIES OF MERCHANTABILITY AND FITNESS FOR A PARTICULAR PURPOSE. Cypress reserves the right to make changes without further notice to the materials described herein. Cypress does not assume any liability arising out of the application or use of any product or circuit described herein. Cypress does not authorize its products for use as critical components in life-support systems where a malfunction or failure may reasonably be expected to result in significant injury to the user. The inclusion of Cypress' product in a life-support systems application implies that the manufacturer assumes all risk of such use and in doing so indemnifies Cypress against all charges.

Use may be limited by and subject to the applicable Cypress software license agreement.